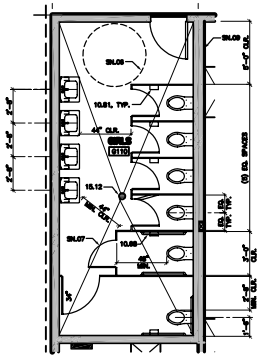

2 ENLARGED TOILET ROOM PLAN
1/4"=1'-0"

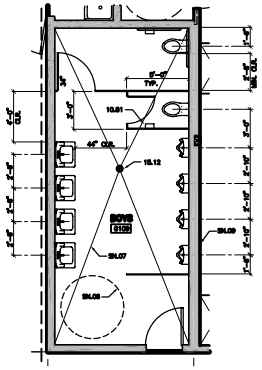

3 ENLARGED TOILET ROOM PLAN
77.2 = 157.30

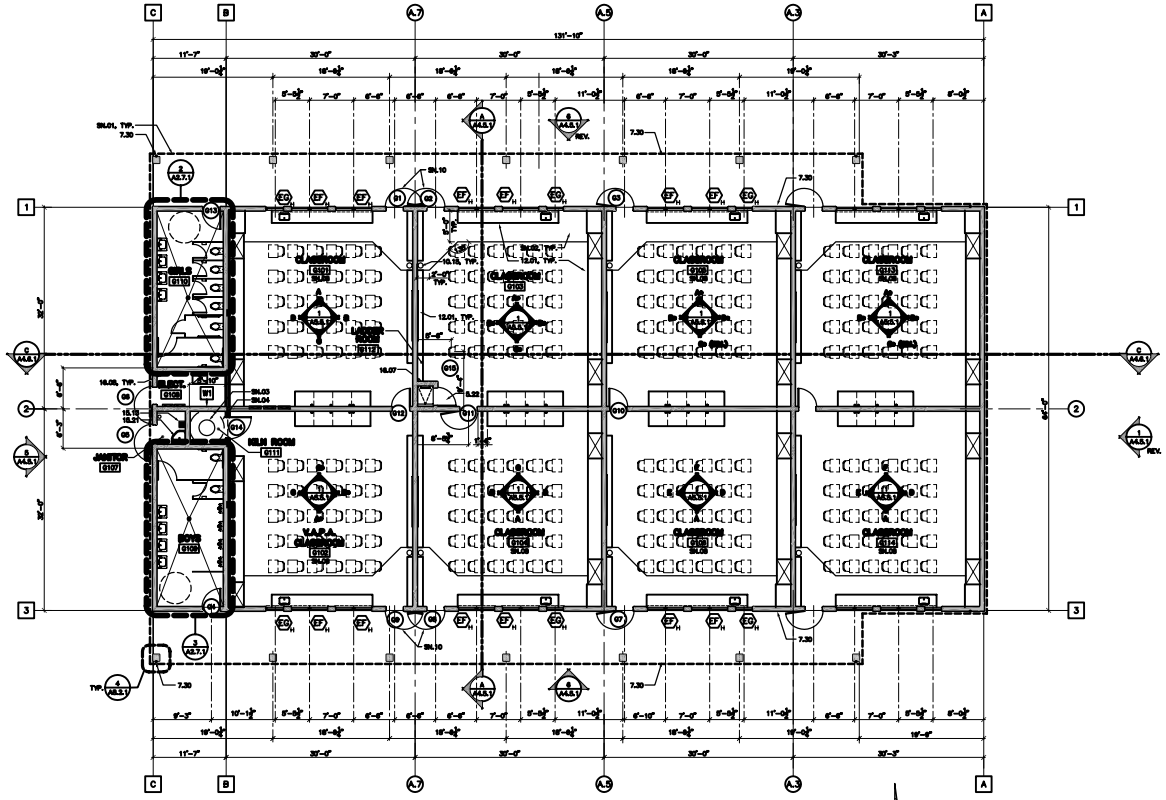

1 FLOOR PLAN
1/8"=1'-0"

Michael RAINFORTH ■ Jeffrey GRAU
ARCHITECTS
2327 I. Street, Sacramento, CA 95816-5020
(916) 368-7990 ■ Fax: (916) 368-7996

LEGEND

WOOD STUD WALL: SEE STRUCTURAL DRAWINGS FOR STUD SIZE & SPACING, WHERE NO SIZE IS INDICATED PROVIDE 2x6 WOOD STUDS AT 16" O.C.

INDICATES FIRE RATED PARTITION REQUIRING PROTECTED OPENINGS AND PENETRATIONS (OCCUPANCY SEPARATION)

GENERAL INTERIOR ELEVATION KEY WITH CONSECUTIVE NUMBERING CONVENTION, U.O.A. (USE FOR WALL NUMBERING)

INTERIOR ELEVATION KEY FOR SPECIFIC ROOMS
• INDICATES THAT ELEVATION REFERENCED TO BE MIRRORED

Window Covering Location
WINDOW (PLAN VIEW)

GENERAL NOTES

1. SEE SHEET A3.5.1 FOR WALL TYPES
2. CONNECT ALL SAND WATER LEADERS AND DOWNSPOUTS TO STORM DRAIN SYSTEM PER DETAIL 14/A1.3.3
3. SEE SITE PLAN FOR ALL FENCING, GATES, CONC. WALKWAYS, CONC. APRONS, DRINKING FOUNTAIN LOCATIONS, & C.M.U. WALLS
4. ALL STEEL DOWNSPOUTS TO BE 6'-0" HIGH

SHEET NOTES

SN.01	LINE OF ROOF OVERHANG
SN.02	FLOOR FINISH TRANSITION
SN.03	HLM (NLLC)
SN.04	18" CLEAR SPACE
SN.05	NOT USED
SN.06	5'-0" MIN. ø TURNING RADIUS
SN.07	SLOPE FLOOR TO DRAIN
SN.08	CLASSROOM NOTES SIMILAR SEE 0103 FOR TYPICAL NOTES
SN.09	2 X 10 WOOD STUDS @ 16" O.C.
SN.10	ADJUST CLOSERS TO KEEP DOORS FROM HITTING (90 DEGREES MAX. OPEN)

KEYNOTES

5.32	STEEL LADDER
7.30	DOWNSPOUT: GALVANIZED STEEL
10.15	FIRE EXTINGUISHER
10.55	TOILET ROOM ACCESSORY: GRAB BAR
10.61	TOILET ROOM ACCESSORY: TOILET TISSUE DISPENSER-SURFACE MTD.
12.01	CASEWORK
15.12	FLOOR DRAIN
15.13	FLOOR SINK
15.21	MOP SINK
16.09	ELECTRICAL PANELS

KEYMAP



DSA

FILE NO.
PERMANENT STAMP
SEAL OF STATE APPROVAL
OFFICE OF PUBLIC SCHOOL CONSTRUCTION
03-
AC ____ FLS ____ SS ____
DATE ____

ARCH

LICENSED ARCHITECT
JEFFREY A. GRAU
C-14649
EXP. 12-31-09
STATE OF CALIFORNIA

WHITNEY RANCH ELEMENTARY SCHOOL #1
ROCKLIN UNIFIED SCHOOL DISTRICT
UNIT G
50% CD

FLOOR PLANS

REVISIONS	BY		
		DRAWN JP/DF	PROJECT NO. 05-763
		CHECKED MC	DATE 7/28/2009
		SCALE 1/8"=1'-0"	SHEET
		CADFILE	A2.7.1
		UPDATED	